

table of contents

table of contents	2
philosophy	3
intensity alu-bronze	4 - 5
intensity metal	6 - 7
intensity glass	8 - 9
intensity corian	10 - 11
intensity stone	12 - 13
intensity wood	14 - 15
invisible	16 - 17
infinity glass	18 - 19
infinity alu-bronze	20
infinity metal	21
socket frames	22 - 23
ceiling motivity	24
wall motivity	25
intensity-infinity-motivity-socket trimless	26 - 27
product overview	28
installation	29
Inscriptions-logos-symbols	30 - 31
ETS software	32
technical features	33
customization	34
order codes	35 - 39

philosophy

COMPANY

TENSE is a young Belgian designer & manufacturer of TOP DESIGN SWITCHES, OLED room controllers, motion detectors and socket frames for contemporary building projects. All employees have more than 15 years experience in related areas such as electronics manufacturing, home automation, design & lighting. As being an ISO 9001 certified company, TENSE always aims to be one step ahead of competition and to exceed its customers' expectations of top quality, innovative R&D, unbeatable service, in-time delivery and professional export handling.

PRODUCTS

Our high-quality TENSE touch products are stylish, easy to use, very reliable and designed with passion. Only the best technologies and premium raw materials are used to create our unique TENSE products, which are KNX compatible and are as well available on 12V-24V AC/DC.

DESIGNED, MANUFACTURED & ASSEMBLED IN BELGIUM.









INTAW INTB INTAB INTA

intensity alu-bronze

The contemporary alu white (painted), bronze, alu black (anodised) or alu (anodised) front consists of 1, 2, 4 or 8 touch zones with colour LED feedback (KNX) or white LED feedback (12-24V AC/DC).

Other metal finishes are available on request.









INTG INTCH INTBG INTFF

intensity metal

The contemporary gold, chrome, brushed gold and fer forgé consists of 1, 2, 4 or 8 touch zones with colour LED feedback (KNX) or white LED feedback (12-24V AC/DC).

Other metal finishes are available on request. Fer forgé is a handmade product and can vary in colour and texture.







INTGS INTGG INTGB INTGW

intensity glass

The design glass front in silver, gold, black or white colour consists of 1, 2, 4 or 8 touch zones with colour LED feedback (KNX) or white LED feedback (12-24V AC/DC).

Special colours are available on request.








The minimalistic white (CW) or black (CB) corian front consists of 1, 2, 4 or 8 touch zones with colour LED feedback (KNX) or white LED feedback (12-24V AC/DC).

The special 3D white corian fronts consists of 4 touch zones with LED colour feedback (KNX) or white LED feedback (12-24V AC/DC).

intensity corian







intensity stone

The natural stone front consists of 1, 2, 4 or 8 touch zones with colour LED feedback (KNX) or white LED feedback (12-24V AC/DC). Other stone types are available on request.

Stone is a natural product and can vary in colour and texture.







INTWWA INTWWE INTWAF INTWPA INTWOPN INTWOD INTWOCW INTWAS

intensity wood

The classy wood front consists of 1, 2, 4 or 8 touch zones with colour LED feedback (KNX) or white LED feedback (12-24V AC/DC). Other wood types are available on request.

Wood is a natural product and can vary in colour and texture.





Install 2 wooden planks



Screw the fixture on the wooden planks



Add fibernet and plaster up to the rounded second level

Innovative

Flexible

Paintable

Easy installation

Creative

Mindblowing

Aesthetic



Grind with a sanding machine



Paint the wall and the switch



Put a matt varnish on the switch

invisible

This innovative recessed INVISIBLE switch is fast & easy to install (pre-drilled screw holes or glued / large mounting surface) and easy to plaster thanks to a rounded second level on the fixture.

The INVISIBLE meets the highest finishing standards and is suitable for all surfaces (brick/plasterboard/concrete) which creates a uniform look in every project.

It consists of 4 touch zones with colour LED feedback (KNX) or white LED feedback (12-24V AC/DC).







INFGS INFGB INFGW

infinity glass

Room controller in silver, gold, black and white glass with an oled display to visualize the different functions of your system (light setting/blinds/shutters/audio/scenes/thermostat/info pages/room audio control/...) with colour LED feedback.





INFAW INFB INFAB INFA

infinity alu-bronze

Room controller in white painted alu, bronze, black alu or alu with an oled display to visualize the different functions of your system (light setting/blinds/shutters/audio/scenes/thermostat/info pages/room audio control/...) with colour LED feedback.





INFG INFCH INFBG INFFF

infinity metal

Room controller in gold, chrome, brushed gold and fer forgé with an oled display to visualize the different functions of your system (light setting/blinds/shutters/audio/scenes/thermostat/info pages/room audio control/...) with colour LED feedback.











socket frames

All matching frames in glass / alu-bronze / metal / corian / stone / wood are available for your existing single / double / triple sockets (55 x 55 mm).

Frames for 4V and 5V are available on demand (alu-bronze / metal / corian / wood).



Smallest detector in the world.

Brightness, motion detection and t° sensor in one (MOTIW). Motion detection and t° sensor in one (MOTIB). Patented design. On the 12-24V AC/DC version only motion detection and different dimensions.





To be installed in the wall (alu-bronze / metal / glass / stone / corian / wood).

Motion detection and t° sensor in one.




























intensity-infinity-motivity- socket trimless

All Intensity switches, Infinity room controllers, Motivity wall detectors and Socket frames can be mounted in the strong, fire-resistant, plaster and paintable TRIMLESS composite fixture.

This innovative recessed solution is fast & easy to install (pre-drilled screw holes or glued / large mounting surface) and easy to plaster thanks to a rounded second level on the fixture.


The TRIMLESS meets the highest finishing standards and is suitable for all surfaces (brick/plasterboard/concrete) which creates a uniform look in every project.





product overview

TENSE products are available in different materials (glass / alu-bronze / metal / corian / stone / wood) and in different colours.



installation

TENSE products can be installed in a single standard round or square European or BS mounting box.





How does it work?

- Design your inscriptions, logos and/or symbols in the required font (black colour) and font size (line thickness min 1 mm).
 You can find symbols e.g. on www.flaticon.com (.svg or .eps files).
 Inscriptions (text) should be designed as well in a vector type.
- 2. Complete the A4-A5-A6 page with some spare inscriptions, logos and/or symbols.
- 3. Send the file by e-mail to TENSE.
- 4. Upon receipt, simply stick the inscriptions, logos and/or symbols on the TENSE products.

Which graphic format should the file have?

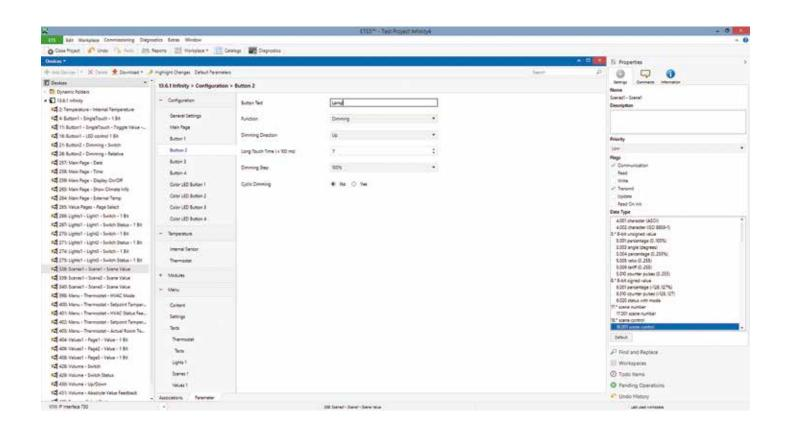
- 1. Native Corelsuite: CDR, CPT
- 2. Native Adobe Illustrator: Al or EPS
- 3. Native PDF/X (no bitmaps but converted to curves vector files)

Product codes	A4	A5	A6
Silver Gloss	LA4SG	LA5SG	LA6SG
Silver Matt	LA4SM	LA5SM	LA6SM
Silver Brushed	LA4SB	LA5SB	LA6SB
Black Gloss	LA4BG	LA5BG	LA6BG
Black Matt	LA4BM	LA5BM	LA6BM
Gold Gloss	LA4GG	LA5GG	LA6GG
Gold Matt	LA4GM	LA5GM	LA6GM
Gold Rose Gloss	LA4GRG	LA5GRG	LA6GRG
Gold Rose Matt	LA4GRM	LA5GRM	LA6GRM
Combi Silver Gloss / Matt	LA4CSGM	LA5CSGM	LA6CSGM
Combi Gold Gloss / Matt	LA4CGGM	LA5CGGM	LA6CGGM

inscriptions-logos-symbols

Personalize your TENSE products and others, yourself and anytime, with luxury ultra-thin metalized 3D inscriptions, logos and symbols.





ETS software

All our KNX products support a broad range of diverse application profiles and are easy to be programmed via ETS.

Furthermore, the firmware can be reprogrammed through the bus so that future applications can be supported in a flexible way.



Functions INTENSITY:

- > Switch or Send 1 or 2 Byte Values on
 - Short Touch
 - Short and Long Touch
 - Positive / Negative Edges
- > Dimming (using 1 or 2 buttons)
- > Blind Control (using 1 or 2 buttons)
- > Shutter Control (using 1 or 2 buttons), with predefined operation concepts:
 - Short Touch: start / long:stop
 - Long Touch : start / short: stop
 - Single Touch : short: start/stop
- > Recalling / Saving Scenes

Functions INFINITY:

In stand-by mode it acts like a regular switch (INTENSITY) with multiple functions that are set through the ETS software of KNX.

The display can be used to show button function info, thermostat status, internal and external temperatures and date/time information.

Additionally, touching at least 2 buttons at the same time activates the menu.

In this menu, you can navigate through the head pages (which are organised by function) by swiping from left to right (forward) or from right to left (backward) on the upper 2 touch buttons.

By swiping the lower 2 touch buttons, subpages can be navigated. Each page contains a description of its function and the function of each button

Available pages

- > Thermostat (Changing the Mode and Setpoint)
- > 3x6 Lights (Switching/Dimming)
- > 2x6 Shutters/Blinds/Curtains
- > 2x6 Scenes
- > 2x6 Value Pages
- > Multimedia Control (Selecting source/Controlling Volume/ Playlists,...)

Functions MOTIVITY:


- > Master/Slave Mode possible
- > Internal Temperature Sensor with correction
- > Internal Light Sensor with correction
- > Up to 4 different Output Actions available, which can be independently activated on certain conditions (e.g. day/night). Possible Output Actions: switching, dimming, recalling scenes, sending 1 or 2 Byte unsigned value
 - With switch-off delay
 - Light dependent
- > Ventilation Control
- > Blocking object

Common modules for INTENSITY/INFINITY/MOTIVITY:

- > Temperature sensing
- > Thermostat (PI and 2Point Switching)
- > Scene Module
- > Timers
- > Basic Logic Functions
- > Up/Down Counters

technical features





Tense is able to customize some products in order to have a uniform look throughout your project, but a certain MOQ will be requested.

For example: the white plastic front of the ELSNER KNX AQS/TH-UP (combined sensor for CO₂, t° and humidity).

has been replaced by a bronze front, matching the bronze switches, room controllers and socket frames of the project.

		TRIMLESS METAL / CORIAN** / WOOD**	TRIMLESS GLASS / STONE	INVISIBLE			GLASS WHITE	GLASS BLACK	GLASS SILVER
INTENSITY switch					INTENSITY* switch				
•	1V	TRIM84X84	TRIM90X90	Х	•	1V	INTGW1	INTGB1	INTGS1
• •	2V	TRIM84X84	TRIM90X90	X	• •	2V	INTGW2	INTGB2	INTGS2
• •	4V	TRIM84X84	TRIM90X90	INVINT4*	• •	4V	INTGW4	INTGB4	INTGS4
• • • • • • • • • • • • • • • • • • •	8V	TRIM84X165	TRIM90X161	Х	• • • • • • • • • • • • • • • • • • •	8V	INTGW8	INTGB8	INTGS8
INFINITY room controller					INFINITY room controller				
	OLED	TRIM84X84	TRIM90X90	Х		OLED	INFGW4	INFGB4	INFGS4
	OLED	TRIM84X165**	TRIM90X161	X		OLED	X	X	X
SOCKET frame					SOCKET frame				
	1V	TRIM- SOCK84X84	TRIM90X90	Х		1V	SOCKGW1	SOCKGB1	SOCKGS1
	2V	TRIM- SOCK84x155	TRIM90x161	X		2V	SOCKGW2	SOCKGB2	SOCKGS2
	3V	TRIM- SOCK84x226	TRIM- SOCK90x232	Х		3V	SOCKGW3	SOCKGB3	SOCKGS3
	4V	Х	Х	Х		4V	Х	Х	Х
	5V	Х	X	Х		5V	Х	Х	X
MOTIVITY detector					MOTIVITY* detector				
*		TRIM84X84	TRIM90X90	INVMOT	*		MOTGW	MOTGB	MOTGS

GLASS GOLD

INTGG1

INTGG2

INTGG4

INTGG8

INFGG4

Χ

SOCKGG1

SOCKGG2

SOCKGG3

Χ

Χ

MOTGG

		ALU	ALU BLACK	ALU WHITE	BRONZE	GOLD	BRUSHED GOLD	FER FORGE	CHROME
INTENSITY* switch									
•	1V	INTA1	INTAB1	INTAW1	INTB1	INTG1	INTBG1	INTFF1	INTCH1
••	2V	INTA2	INTAB2	INTAW2	INTB2	INTG2	INTBG2	INTFF2	INTCH2
• •	4V	INTA4	INTAB4	INTAW4	INTB4	INTG4	INTBG4	INTFF4	INTCH4
• • • • • • • • • • • • • • • • • • •	8V	INTA8	INTAB8	INTAW8	INTB8	INTG8	INTBG8	INTFF8	INTCH8
INFINITY room controller									
	OLED	INFA4	INFAB4	INFAW4	INFB4	INFG4	INFBG4	INFFF4	INFCH4
	OLED	X	X	X	Х	Х	X	X	X
SOCKET frame									
	1V	SOCKA1	SOCKAB1	SOCKAW1	SOCKB1	SOCKG1	SOCKBG1	SOCKFF1	SOCKCH1
	2V	SOCKA2	SOCKAB2	SOCKAW2	SOCKB2	SOCKG2	SOCKBG2	SOCKFF2	SOCKCH2
	3V	SOCKA3	SOCKAB3	SOCKAW3	SOCKB3	SOCKG3	SOCKBG3	SOCKFF3	SOCKCH3
	4V	SOCKA4	SOCKAB4	SOCKAW4	SOCKB4	SOCKG4	SOCKBG4	SOCKFF4	SOCKCH4
	5V	SOCKA5	SOCKAB5	SOCKAW5	SOCKB5	SOCKG5	SOCKBG5	SOCKFF5	SOCKCH5
MOTIVITY* detector									
*		MOTA	MOTAB	MOTAW	MOTB	MOTG	MOTBG	MOTFF	МОТСН

		CORIAN WHITE	CORIAN BLACK	CORIAN CARREA WHITE	CORIAN LINEA WHITE	CORIAN ORGANICA WHITE	CORIAN RONDA WHITE	CORIAN CLAUDA WHITE
INTENSITY* switch								
•	1V	INTCW1	INTCB1	Х	Х	Х	Х	Х
••	2V	INTCW2	INTCB2	Х	Х	Х	Х	Х
• •	4V	INTCW4	INTCB4	INTCCAW4	INTCLIW4	INTCORW4	INTCROW4	INTCCLW4
• • • • • • • • • • • • • • • • • • •	8V	INTCW8	INTCB8	X	X	X	X	Х
INFINITY room controller								
	OLED	INFCW4	INFCB4	Х	Х	Х	Х	Х
	OLED	INFCW8	INFCB8	X	Х	Х	Х	Х
SOCKET frame								
	1V	SOCKCW1	SOCKCB1	SOCKCW1	SOCKCW1	SOCKCW1	SOCKCW1	SOCKCW1
	2V	SOCKCW2	SOCKCB2	SOCKCW2	SOCKCW2	SOCKCW2	SOCKCW2	SOCKCW2
	3V	SOCKCW3	SOCKCB3	SOCKCW3	SOCKCW3	SOCKCW3	SOCKCW3	SOCKCW3
	4V	SOCKCW4	SOCKCB4	SOCKCW4	SOCKCW4	SOCKCW4	SOCKCW4	SOCKCW4
	5V	SOCKCW5	SOCKCB5	SOCKCW5	SOCKCW5	SOCKCW5	SOCKCW5	SOCKCW5
MOTIVITY* detector								
*		MOTCW	мотсв	Х	Х	Х	Х	Х

		STONE BELGIAN BLUE	STONE FRENCH WHITE	STONE CARRARA BIANCO MARBLE	STONE CEPPO DI GRES LIMESTONE	STONE CALACATTA MARBLE	STONE EMPERA- DOR GREY MARBLE	STONE EMPERADOR MARRON MARBLE	STONE OAK GREY MARBLE
INTENSITY* switch									
•	1V	INTSBB1	INTSFW1	INTSCBM1	INTSCDGL1	INTSCM1	INTSEGM1	INTSEMM1	INTSOGM1
••	2V	INTSBB2	INTSFW2	INTSCBM2	INTSCDGL2	INTSCM2	INTSEGM2	INTSEMM2	INTSOGM2
• •	4V	INTSBB4	INTSFW4	INTSCBM4	INTSCDGL4	INTSCM4	INTSEGM4	INTSEMM4	INTSOGM4
• • • • • • • • • • • • • • • • • • •	8V	INTSBB8	INTSFW8	INTSCBM8	INTSCDGL8	INTSCM8	INTSEGM8	INTSEMM8	INTSOGM8
INFINITY room controller									
	OLED	INFSBB4	INFSFW4	INFSCBM4	INFSCDGL4	INFSCM4	INFSEGM4	INFSEMM4	INFSOGM4
	OLED	X	Х	X	Х	Х	Х	X	X
SOCKET frame									
	1V	SOCKSBB1	SOCKSFW1	SOCKSCBM1	SOCKSCDGL1	SOCKSCM1	SOCKSEGM1	SOCKSEMM1	SOCKSOGM1
	2V	SOCKSBB2	SOCKSFW2	SOCKSCBM2	SOCKSCDGL2	SOCKSCM2	SOCKSEGM2	SOCKSEMM2	SOCKSOGM2
	3V	SOCKSBB3	SOCKSFW3	SOCKSCBM3	SOCKSCDGL3	SOCKSCM3	SOCKSEGM3	SOCKSEMM3	SOCKSOGM3
	4V	X	X	Х	X	Х	X	X	X
	5V	Х	Х	Х	Х	Х	Х	Х	Х
MOTIVITY* detector									
*		MOTSBB	MOTSFW	MOTSCBM	MOTSCDGL	MOTSCM	MOTSEGM	MOTSEMM	MOTSOGM

		WOOD OAK PURA NATURA	WOOD OAK COTTON WHITE	WOOD ASH	WOOD OAK DARK	WOOD PADOUK	WOOD AFROR- MOSIA	WOOD WENGE	WOOD WALNUT
INTENSITY* switch									
•	1V	INTWOPN1	INTWOCW1	INTWAS1	INTWOD1	INTWPA1	INTWAF1	INTWWE1	INTWWA1
••	2V	INTWOPN2	INTWOCW2	INTWAS2	INTWOD2	INTWPA2	INTWAF2	INTWWE2	INTWWA2
• •	4V	INTWOPN4	INTWOCW4	INTWAS3	INTWOD4	INTWPA4	INTWAF4	INTWWE4	INTWWA4
• • • • • • • • • • • • • • • • • • •	8V	INTWOPN8	INTWOCW8	INTWAS4	INTWOD8	INTWPA8	INTWAF8	INTWWE8	INTWWA8
INFINITY room controller									
	OLED	INFWOPN4	INFWOCW4	INFWAS4	INFWOD4	INFWPA4	INFWAF4	INFWWE4	INFWWA4
	OLED	INFWOPN8	INFWOCW8	INFWAS8	INFWOD8	INFWPA8	INFWAF8	INFWWE8	INFWWA8
SOCKET frame									
	1V	SOCKWOPN1	SOCKWOCW1	SOCKWAS1	SOCKWOD1	SOCKWPA1	SOCKWAF1	SOCKWWE1	SOCKWWA1
	2V	SOCKWOPN2	SOCKWOCW2	SOCKWAS2	SOCKWOD2	SOCKWPA2	SOCKWAF2	SOCKWWE2	SOCKWWA2
	3V	SOCKWOPN3	SOCKWOCW3	SOCKWAS3	SOCKWOD3	SOCKWPA3	SOCKWAF3	SOCKWWE3	SOCKWWA3
	4V	Х	X	Х	Х	Х	X	Х	Х
	5V	Х	X	Х	X	Х	Х	X	Х
MOTIVITY* detector									
*		MOTWOPN	MOTWOCW	MOTWAS	MOTWOD	MOTWPA	MOTWAF	MOTWWE	MOTWWA



TENSE Top Design Switches BVBA
Berg 7 // 8980 Beselare // Belgium
T +32 (0)477 789 754
info@tense.be // www.tense.be

Official TENSE UK distributor
Home of Technologies Limited
Tempo House // 15 Falcon Road // London
SW11 2PJ // United Kingdom
T +44 (0)207 9988 252
office@homeoftechnologies.com // www.homeoftechnologies.com

© 1/2016 Tense Top Design Switches
Thanks to Flanders Investment & Trade for co-financing